| Name | Date | Page ' |
|------|------|--------|
|------|------|--------|

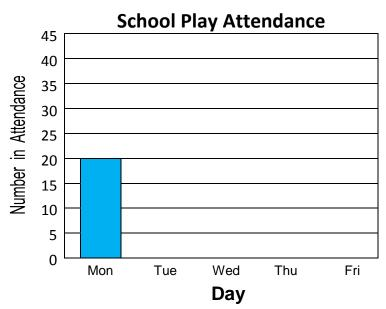
Bar Graphs Skill 4 - 5E

Make a Vertical Bar Graph

Directions: Complete the bar graph using the table below.

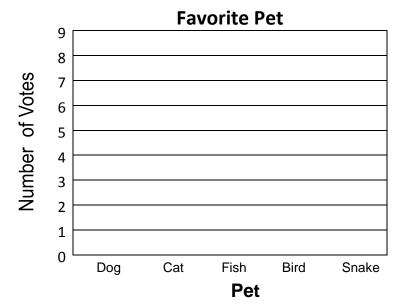
1. Mr. Jackson made this vertical bar graph after the school play was over at the end of the week. Use the data from the table to complete the bar graph below.

| School Play Attendance | | |
|---------------------------|----|--|
| Day Number | | |
| Monday | 20 | |
| Tuesday 30 | | |
| Wednesday 40 | | |
| Thursday 35 | | |
| Friday 25 | | |



2. Anna asked her classmates to vote for their favorite pet. She made the table below to show all of her classmate's votes. Use the data in the table to complete the bar graph.

| Favorite Pet | | |
|--------------|---|--|
| Pet Number | | |
| Dog | 8 | |
| Cat | 5 | |
| Fish 2 | | |
| Bird 3 | | |
| Snake | 4 | |



Copyright © FreeMathProgram.com All rights reserved.

| Name | Date | Page 2 |
|--------|------|--------|
| tarrio | Bato | ı u |

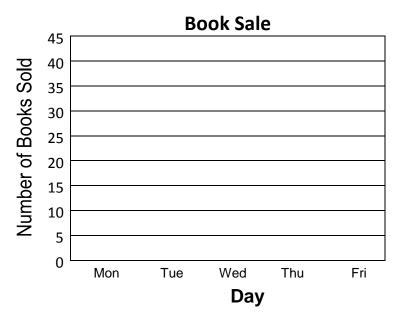
Bar Graphs Skill 4 - 5E

Make a Bar Graph

Directions: Complete the bar graph using the table below.

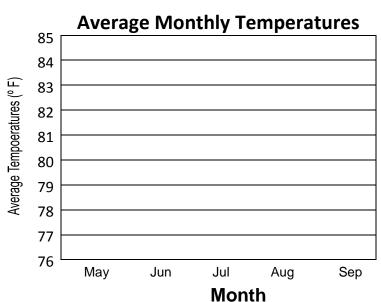
3. John's school held a book sale to raise money for a field trip. Use the data in the table to complete the vertical bar graph.

| Books Sold | | |
|--------------------|----|--|
| Day Number | | |
| Monday | 20 | |
| Tuesday | 40 | |
| Wednesday 35 | | |
| Thursday 10 | | |
| Friday | 30 | |



4. Below is a table of average monthly temperatures. Use the data in the table to complete the bar graph.

| Average Temperatures | | |
|----------------------------------|----|--|
| Month Temperature ^o f | | |
| May | 77 | |
| June | 81 | |
| July 84 | | |
| August 82 | | |
| September | 81 | |



Copyright © FreeMathProgram.com All rights reserved.

| Name | Date | Page 3 |
|------|------|--------|
| | | |

Bar Graphs


Skill 4 - 5E

Make a Bar Graph

Directions: Complete the bar graph using the table below.

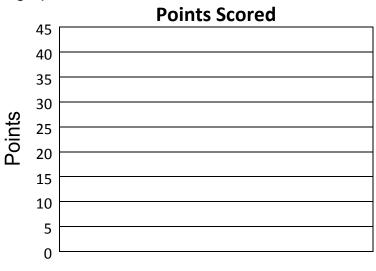
5. Joey asked his classmates to vote for their favorite sport. He put their votes in the table below. Write each sport along the bottom of the bar graph. Use the data in the table to complete the vertical bar graph.

| Favorite Sport | | |
|----------------|---|--|
| Sport Number | | |
| Baseball | 6 | |
| Football | 8 | |
| Soccer 7 | | |
| Basketball 5 | | |
| Track | 3 | |



6. Jason's school basketball team played in a tournament for five days. Each day Jason recorded his teams score and on Friday he made the table below. Use the data in the table to complete the vertical bar graph.

| Points Scored | | |
|---------------|----|--|
| Day Number | | |
| Monday | 30 | |
| Tuesday 40 | | |
| Wednesday 25 | | |
| Thursday 15 | | |
| Friday 35 | | |



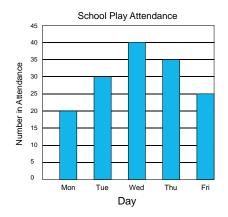
Day

| Name | | | Date | | Page 4 |
|--|--|---|--|--|--------------|
| Bar Graphs | | | | | |
| | | Skil | I 4 - 5E | | |
| Vertical Bar | Graphs: Make a I | Bar Graph | | | |
| friends or cla keep a recor | assmates and as | k the questior n's answers. l | n to each person Use the bar grap | nimal"? Survey so . Use the tally tab h lines below to n | ole below to |
| | the top of the tally this tally this tally | | | Favorite Zoo Anim | al". |
| | oo Animals | any table le flet | complete. | | |
| Animal | Number of Classmates | | | | |
| Lion | * | | | | |
| | | | | | |
| When graph. Label to Along to Then It Along to Along to Along to Along to The It | the top of the bar of the left side of the abel this section "I the bottom of the I | omplete, use the graph with a title graph, write a Number of Vote oar graph write | ne data in the tally le such as "Favori scale. es." | | ertical bar |
| • Draw \ | Zoo Animals" belo vertical bars on the he bars. | | ows the data in th | e table. | |
| Т | ally Table | 7 | Ve | ertical bar graph | - |
| | | | | | |
| | | _ | | | |
| | | | | | |
| | | 1 | | | |
| | | | | | |
| | | | | | |

Copyright © FreeMathProgram.com All rights reserved.

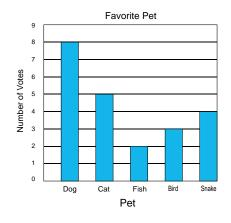
Page 1 Graph Question 1

| School Play Attendance | | | | |
|------------------------|-------------|--|--|--|
| Day Number | | | | |
| Monday | Monday 20 | | | |
| Tuesday | 30 | | | |
| Wednesday | sday 40 | | | |
| Thursday | Thursday 35 | | | |
| Friday | 25 | | | |



Page 1 Bar Graph 2

| Favorite Pet | | |
|--------------|--------|--|
| Pet | Number | |
| Dog | 8 | |
| Cat | 5 | |
| Fish | 2 | |
| Bird | 3 | |
| Snake | 4 | |



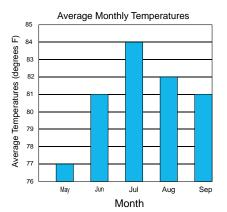
Page 2 Bar Graph 3

| Books Sold | | |
|------------|--------|--|
| Day | Number | |
| Monday | 20 | |
| Tuesday | 40 | |
| Wednesday | 35 | |
| Thursday | 10 | |
| Friday | 30 | |



Page 2 Bar Graph 4

| Average Temperatures | | |
|----------------------|----------------|--|
| Month | Temperature ⁰F | |
| May | 77 | |
| June | 81 | |
| July | 84 | |
| August | 82 | |
| September | 81 | |

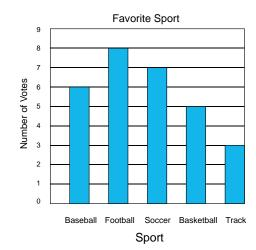


Copyright © FreeMathProgram.com All rights reserved.

Answer Key Bar Graphs Skill 4 - 5E

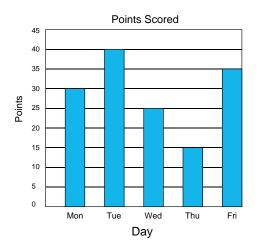
Page 3 Bar Graph 5

| Favorite Sport | | |
|----------------|--------|--|
| Sport | Number | |
| Baseball | 6 | |
| Football | 8 | |
| Soccer | 7 | |
| Basketball | 5 | |
| Track | 3 | |



Page 3 Bar Graph 6

| Points Scored | | |
|---------------|--------|--|
| Day | Number | |
| Monday | 30 | |
| Tuesday | 40 | |
| Wednesday | 25 | |
| Thursday | 15 | |
| Friday | 35 | |



Copyright © FreeMathProgram.com All rights